



CREATIVE DYNAMIC RELIABLE

WELCOME

TO THE FASCINATING WORLD OF LED LIGHTING

Discover extraordinary lighting and reliable control.

Dynamic visuals, colorful effects, or static elegance — A creative vision and stunning lighting design

ultimately require the right solutions.

The MADRIX® range of software and hardware solutions includes state-of-the-art tools for easy configuration, automatic health monitoring, and creative lighting control.

All around the world amazing LED projects are brought to life in entertainment, live productions, and architainment thanks to our high-quality, professional products made in Germany.







Worldwide Community

Join the MADRIX® Family of lighting designers, VJs, operators, engineers, and dealers who support each other all around the globe.

World-Class Support

Countless projects have been completed successfully thanks to our helpful and dedicated technical-support team.

Regular Updates

We regularly update our softwares and hardware firmwares, often for free. with new features and useful improvements.

Ease Of Use

You can start creatively right away since we focus on being able to get results fast and products that work out of the box.

Vast Experience

Benefit from years of experience and industry knowledge. inoage® develops lighting software since 2005.





Flexible Integration

and future projects.

Support for a wide variety of industry standards

makes it easy to integrate

MADRIX® into your current







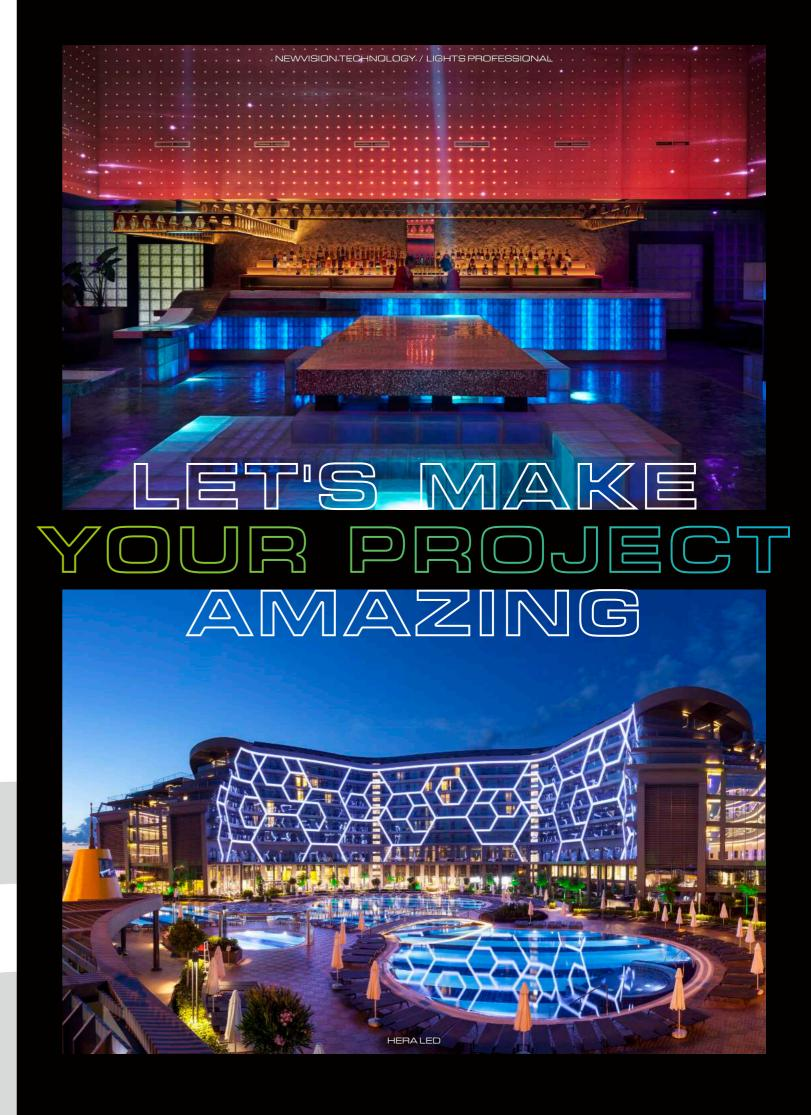







@MADRIX.DE

News Projects Inspiration



MADRIX 5





Ultimate Creativity

Bring your LED design to life with beautiful colors, stunning visuals, and spectacular effects. MADRIX® 5 adapts to your needs. Use it as LED lighting controller, VJ software, 2D pixel mapper, 3D voxel mapper, media server, or media creator. This software is very easy to use with a VJ-like operation, 2 decks and a crossfader, plus 3 real-time previews to show your effects in advance.

Audio-Reactive Visuals

MADRIX® 5 features a state-of-the-art audio analysis. It can process any live audio signal and create stunning real-time lighting visuals. These live effects will create a light show that runs in sync with your music. And thanks to the integrated effects generator, you can also create many lighting patterns without audio input. You can always customize everything, such as speed, color, shape, direction, size, movement, position, brightness, and much more.

Ultimate Flexibility

From the smallest projects to the biggest ones — get the best out of your LEDs. MADRIX® 5 can produce a complete LED light show from a normal computer or laptop. Still, it can drive tens of thousands of LEDs without problems. This powerful software will not only allow you to control nearly any 2D LED display in every possible way, but real 3D LED applications as well. This makes it the ideal solution for your LED project.

Ultimate Control

MADRIX® 5 is the ultimate control software for your LED lighting. All-new features such as timelines, the TRI effect category, audio playback for videos, the CSV fixture list import, a fresh user interface with two themes that is even easier to use, unprecedented performance and speed thanks to the powerful new 64-bit render engine, and many more allow you to produce amazing results right from the start. Cutting-edge technologies provide you with all the tools you need for modern LED control.



The award-winning LED lighting controller for ultimate pixel mapping in 2D or 3D.

Technical Specifications		Made in Germany	
User-Interface Languages	Deutsch (German)	日本語 (Japanese)	
	English	Português brasileiro (Brazilian Portuguese)	
	Español (Spanish)	русский (Russian)	
	Français (French)	Türkçe (Turkish)	
	Italiano (Italian)	简体中文 (Simplified Chinese)	
Industry Standards For Output	DMX-Based	DVI-Based	
	Art-Net (I, II, 3, 4) (Unicast & Broadcast)	ColourSmart Link	
	DMX512	Colorlight A8	
	Color Kinetics KiNET (V1 / V2 / V3)	Colorlight 5A	
	Philips Hue	Colorlight T9	
	SPI (Via MADRIX® NEBULA)	DVI (VGA, HDMI, and more)	
	Streaming ACN (sACN / E1.31)	Eurolite T9	
	(Unicast & Multicast)		
Industry Standards	Art-Net (1, 11, 3, 4)	MADRIX® ORION (Analog Input)	
For Input, Interoperability,	ASIO	Media (Images, Pictures, Logos, Videos, Text,	
Remote Control, And Audio	Blackmagic Design	Live-Signal Capturing, Screen Capturing)	
	(DeckLink, Intensity, and more)	MIDI	
	CAST Software BlackTrax	NewTek NDI (Send & Receive)	
	CITP	Remote HTTP (Web Server)	
	DMX512	Spout (Send & Receive)	
	GamePort	Streaming ACN (sACN / E1.31)	
	MA-Net 1 / MA-Net 2	Time Code (Art-Net / MIDI / SMPTE / System Time)	
	MADRIX® I/O	WDM	
Supported Operating	Microsoft Windows 10		
Systems	64 bit only		
License Requirements	MADRIX® 5 licenses require a valid, metallic MADRIX® KEY		
Demo Version	Download MADRIX® 5 from www.madrix.com		

Even more options are available via converters or bridging tools for input as well as output.







MADRIX 5

MADRIX 5



Enjoy state-of-the-art features for unique 2D and real 3D.

2D Pixel Mapping

The MADRIX® 5 Software makes it possible to control numerous LED fixtures; also of different kinds. Position them according to your needs in nearly any form or shape. Map pixel by pixel and achieve pixel-perfect results, even with the lowest of pixel resolutions. The result are crisp and sharp visuals on your LEDs.



Combine 2D + 3D

Combine any 2D project with 3D elements in order to create even more spectacular attractions for your audience, customers, and clients. MADRIX® 5 is a powerful tool that will help you realize the projects you want to build. Mapping LEDs is fast, creative, and fun. MADRIX® 5 certainly takes your LED display to the next level.



3D Voxel Mapping In X + Y + Z

MADRIX® 5 provides a leading-edge feature set to fully control real 3D LED matrices. MADRIX® 5 supports volume rendering (voxel mapping). This approach is fundamentally different to the 3D projections or the physical layout of 2D surface areas that are widely known nowadays. It makes your installation state-of-the-art.

Different licenses are available for different needs and project sizes.

MADRIX® 5 License	start	entry	basic	professional
DMX Channels	1,024	4,096	16,384	65,536
DMX Universes (Example)	(2)	(8)	(32)	(128)
RGB Voxels (Example)	(341)	(1,365)	(5,461)	(21,845)
DVI Voxels	16,384	262,144	1,048,576	2,097,152
Render Resolution (Example)	(128 x 128)	(512 x 512)	(1,024 x 1,024)	(2,048 x 1,024)
Upgradable		√	√	√
Validity	Lifetime	Lifetime	Lifetime	Lifetime

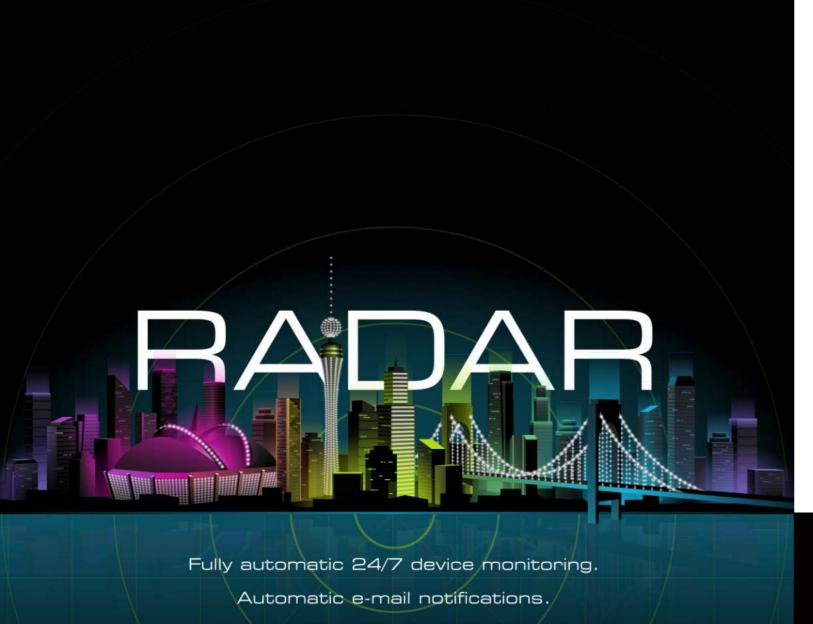
MADRIX® 5 License	ultimate	maximum	preprogrammer
DMX Channels	262,144	1,048,576	
DMX Universes (Example)	(512)	(2,048)	MADRIX® 5 preprogrammer is a special license available for project preparation.
RGB Voxels (Example)	(87,381)	(349,525)	It provides no output for MADRIX® 5,
DVI Voxels	2,097,152	2,097,152	but removes major limitations of the demo mode.
Render Resolution (Example)	(2,048 x 1,024)	(2,048 x 1,024)	demo mode.
Upgradable	√		_
Validity	Lifetime	Lifetime	Lifetime

MADRIX® 5 License Upgrades

You can easily upgrade the license on your MADRIX® KEY to any higher license at any time in order to increase the available output. MADRIX® 5 License Upgrades can simply be processed online. Please contact your dealer for more information.







Unleash the full potential of RDM.





MONITORING // CONFIGURATION // RDM



Management. Manage all of your devices the remote way. Manage them the smart way.

Everywhere, lighting designs beautifully light up the world all around us. And clients expect them to do so without failure, each and every day.

Behind the scenes, the lighting industry faces the complex aspects of modern technologies. Increasingly large projects become increasingly difficult to manage and maintain.



That is why today's DMX lighting fixtures are equipped with Remote Device Management. It is a two-way communication for receiving instructions as well as sending out feedback. When devices report back data, you gain access to a whole new level of available information, insights, and control. MADRIX® RADAR is the complete toolbox to make the most of this data; automatically and

Supervise all of your lighting fixtures in a single software. Handle large amounts of RDM devices. It is a new kind of application that opens up entirely new possibilities for you and your clients. MADRIX® RADAR includes automatic fixture patching, fully automatic 24/7 device monitoring, automatic e-mail notifications, and much more.

Transform how you work with luminaires. Easily configure settings remotely. Let the software monitor devices automatically for you. Quickly see the results in graphical overviews at a single glance. That means that your setup and maintenance processes are much faster, much easier, and much more cost-efficient than ever before.

Build a database of past sensor data and see the progression of device parameters, such as temperature and operating hours. Exchange devices that are likely to fail soon, before they do. Make your maintenance costs much more predictable by planning them more effectively in advance.

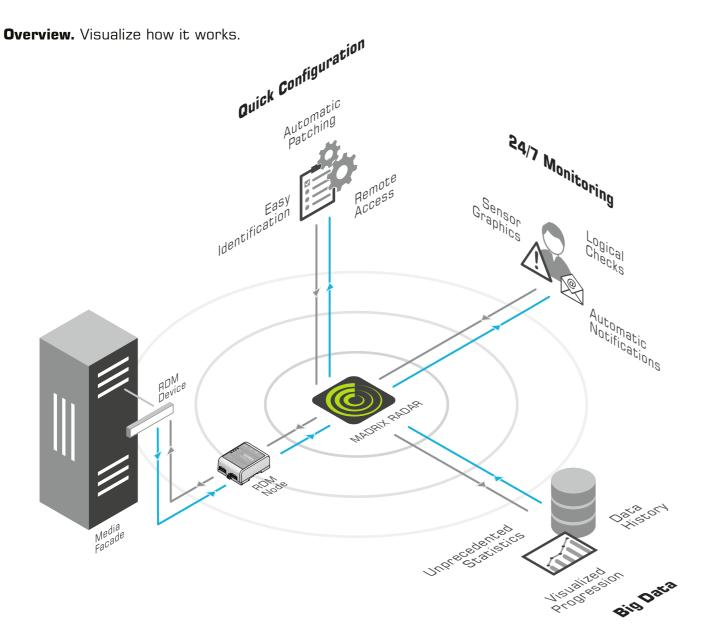




Simply monitor parameters that are supported by RDM devices, such as temperature and supply of power. Overheating and overvoltage are among the most likely reasons that LED lighting fixtures mounted on media facades fail.



MADRIX RADAR







Configuration. Meet your favorite new addressing tool.

Convenient Remote Access

Easily set up your RDM devices remotely. This means you can perform any configuration conveniently from your computer; instead of requiring direct access to the devices themselves in the truss, in the ceiling, or on the facade.

Simplified Fixture Addressing

Avoid the complicated procedure to manually set up all of a project's lighting fixtures by hand before they can be mounted. Freely modify their settings, such as the important DMX start address, after any installation has taken place.

Incredibly Fast Workflows

Drastically reduce the time-consuming process of configuring a large number of devices. Use the built-in search function and change settings of a single device or select several entries to quickly make multiple changes at once.

Incredibly Powerful Automation

Let the software automatically patch all fixtures in a single DMX universe or across the entire range of addresses. Simply use drag and drop to put them in the correct order. Setting up DMX addresses has never been faster.

Useful Fixture Discovery

Use the built-in highlight mode to let a fixture flash with full-on white for quick identification of fixtures in your installation. See if a device correctly responds to DMX commands or if the lighting fixtures are addressed correctly in a row.

Full Support

MADRIX® RADAR supports all RDM parameters detailed in the official protocol specifications of ANSI E1.20 and ANSI E1.37-1 over Art-Net (including the ArtRdm package). All fixed parameters (PIDs for Set and Get) and manufacturer-specific parameters are included.



Monitoring. Fully automatic 24/7 device monitoring with automatic notifications.

Continuous Monitoring

Let the software monitor all of your devices 365 days a year, 7 days a week, 24 hours a day. It does so fully automatically without any required supervision. This simply wasn't possible before.

Making Sensor Data Understandable

MADRIX® RADAR checks the status of devices, such as voltage, temperature, status, power cycle, life cycle, and more. Graphical overviews allow you to quickly see if a sensor value is within its specified limits or out of its valid range.

Event Reports

In addition to merely requesting and receiving information, the software will apply its own logical routines in order to create events for you. By probing and validating incoming data, MADRIX® RADAR provides actionable reports for you.

Automatic Notifications

If MADRIX® RADAR detects any irregularities, you can receive automatic status updates within the software, run a PowerShell script, or let the system conveniently send you e-mails. In short, you are always up to date.



MADRIX RADAR

The MADRIX® System. Take advantage of high-quality software and high-quality hardware.

MADRIX® RADAR is an independent software that allows you to choose compatible RDM nodes.

You gain the enormous advantage with MADRIX® RDM nodes of running a fully integrated system.

Our MADRIX® hardware processes RDM data packages in a way that does not result in interference with DMX data packages during full and live operation, which could lead to visual flickering or other signal interruptions. MADRIX® interfaces manage these data streams highly efficiently and intelligently.

License Model. Integrate flexibly into your projects.

	MADRIX® RDM Nodes		Third-Party RDM Nodes & MADRIX® RADAR License		
Software License	Free	Demo	MADRIX® RADAR fusion small	MADRIX® RADAR fusion medium	MADRIX® RADAR fusion large
RDM Devices/Sub-Devices	All connected MADRIX® RDM Nodes are automatically unlocked.	2	64	512	4,096
Management	✓	✓	√	√	√
Configuration	✓	✓	V	√	✓
Monitoring	✓	✓	V	√	✓
			•	₩.	









MADRIX RADAR

Big Data. Access device data you never knew was obtainable.

Invaluable Data History

Leverage the valuable information that a device's data history can provide. See individual time series graphically over time. Access data records in order to see the progression, find trend lines, or spot probable issues.

Smart Data Management

Present comprehensive statistics to your clients based on the data that MADRIX® RADAR is collecting. Replace failing devices and avoid replacing the ones that need no immediate replacement.

Convenient Features

You can freely enable or disable if data points are recorded, for example during setup and construction times, or change the time intervals at which data is recorded.

License Model. Unlock the above features optionally and benefit even more.

Big Data

Available as a separate

1-year MADRIX® RADAR big data license,
which can be renewed.



Technical Specifications



User-Interface Languages	Deutsch (German)	日本語 (Japanese)		
	English	Português brasileiro (Brazilian Portuguese)		
	Español (Spanish)	русский (Russian)		
	Français (French)	Türkçe (Turkish)		
	Italiano (Italian)	简体中文 (Simplified Chinese)		
Supported Operating	Microsoft Windows 10			
Systems	64 bit only			
Technical Standards	Art-Net (I, II, 3, 4, incl. ArtRdm), RDM (ANSI E1.20, ANSI E1.37-1)			
RDM Role	Sends commands and data re	Sends commands and data requests to RDM Responders via ArtRdm (Manager)		
Supported Databases	SQLite In Main Memory, SQLit	te File, PostgreSQL Server		
	(Via Local Computer Or Remote Serve	r Connections)		
License Requirements	MADRIX® RADAR licenses require a valid, metallic MADRIX® KEY			
Demo Version	Download MADRIX® RADAR fr	om www.madrix.com		

MADRIX KEY

Your key to the world of MADRIX®.



TRAINING

Expand your knowledge.

MADRIX® Training includes a variety of seminars to learn directly from the makers of MADRIX®. Our courses effectively and quickly teach you how the system works.

See all details at www.madrix.com

In-House



Tutorials







Choose between three different courses or attend all of them in one time block on three consecutive days. Each course is offered in English or German depending on the date and held in person at the MADRIX® Headquarters in Dresden, Germany.

Choose between three different courses or attend all of them.

Each course is offered in English or German depending on the date.

All sessions are held online.

Level up your skills by diving into our extensive user manuals, online tutorials, and video tutorials freely available at help.madrix.com

MADRIX® 5 Software: Crash Course

MADRIX® 5 Software: Patching, Mapping, And Group Control

MADRIX® 5 Software:
Creating Advanced Effects

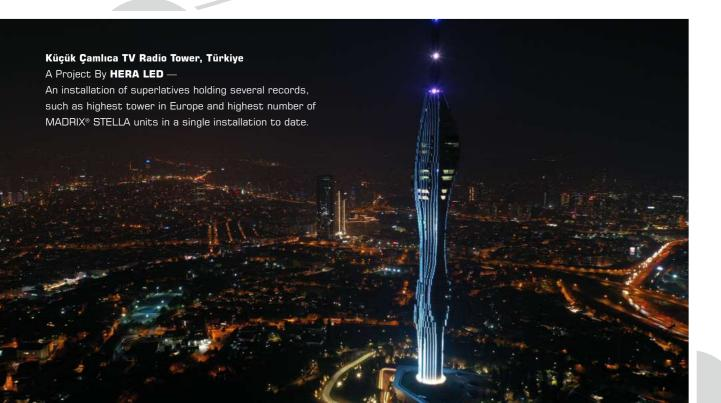














Eurovision Song Contest 2022


Special Thanks

Event Management

Eurovision Song Contest 2022 Special Thanks

scenoluminoso







INTEGRATION

MADRIX® interfaces seemlessly integrate with any MADRIX® Software to form a fully integrated system.

High Performance

Dynamic and smooth visuals require high frame rates, which MADRIX® products deliver constantly and reliably.

Unmatched Reliability

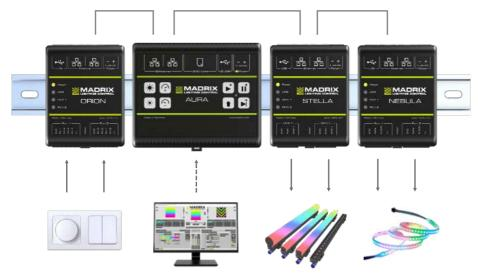
MADRIX® hardware products have incredibly low failure rates and return rates.

Easy Scalability

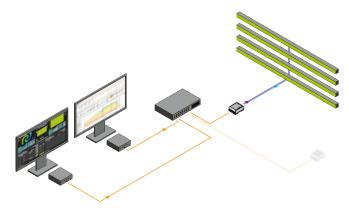
Simply connect several devices to increase the available output.

Custom Development

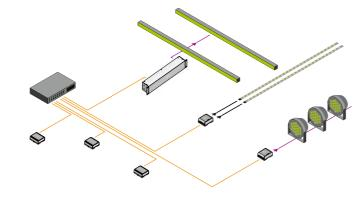
Our in-house development team uses specialized components and develops fully customized firmware.



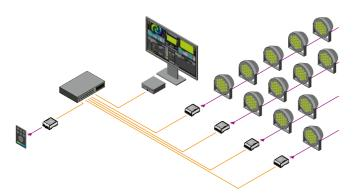
MADRIX® RADAR — Example



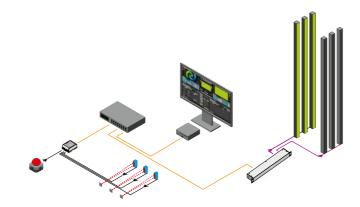
MADRIX® AURA — Example



MADRIX® STELLA — Example



MADRIX® ORION — Example



MANAGER



MADRIX® HARDWARE MANAGER — The software companion to your MADRIX® hardware.

Device Configuration

Easily configure basic device settings, such as the IP address, or perform a reset to factory default settings. Or quickly call up the web configuration of your connected devices.

Documentation

The latest PDF documentation files are also automatically downloaded and available for you. $\label{eq:continuous} % \begin{subarray}{ll} \end{subarray} % \begin{subarray}{ll} \end{s$

Firmware Updates

Quickly update your devices to any firmware version that is available in just a few mouse clicks over USB or Ethernet. New firmware updates are automatically downloaded from our web server.

File Upload

Simply upload or delete scene files on the SD card of your MADRIX® AURA stand-alone devices. You only need access to the device itself over USB or Ethernet.



Technical Specifications



User-Interface Languages	English
Supported Operating	Microsoft Windows 10
Systems	64 bit only
Available Connection Types	USB, Ethernet
Supported Devices	MADRIX® AURA 2, MADRIX® AURA 8, MADRIX® AURA 32,
	MADRIX® LUNA 4, MADRIX® LUNA 8, MADRIX® LUNA 16,
	MADRIX® NEBULA, MADRIX® ORION, MADRIX® STELLA
Full Version	Download for free from www.madrix.com



CONTROL // STAND-ALONE







3 versions are available:

AURA 2 | AURA 8 | AURA 32

The advanced lighting-control recorder and stand-alone playback unit.

Stand-Alone Playback

Independently run the most sophisticated light shows from this energy-efficient playback unit via Art-Net or Streaming ACN. Easily control up to 2, 8, or 32 universes per device.

Central Hub

Simply connect compatible MADRIX® hardware interfaces or third-party nodes to provide the correct output for your lighting fixtures.

Master-Slave Synchronization & Scalability

Manage large projects simply by connecting several units. The entire group is automatically synchronized across all DMX universes for flawless and uninterrupted playback.

Live Control

Encased in a non-conductive design for DIN rails or wall mounting, 8 on-device buttons allow for quick playback and recording control. You can also directly adjust the overall speed and intensity.



Live Recording

Record any Art-Net or Streaming ACN network stream onto the inserted memory card. Unlike any other solution, recording a beautiful light show with MADRIX® 5 is as easy as pressing record and play.

Time-Controlled Shows

Run scenes automatically with the help of the internal clock as well as the available sunrise and sunset timers.


Web Configuration

Use the built-in web configuration page to access and change specific device settings, such as the important IP address, universes, playlist settings, and much more.

Remote Control


Trigger MADRIX® AURA via user-definable HTTP commands and the built-in web server or use Art-Net/sACN. You can even add MADRIX® ORION for interactive installations.

MADRIX® AURA is the central stand-alone controller for simple recording and large-scale pixel mapping. It redefines what is possible in a compact unit with exceptional performance.



•	•
Supply Of Power	DC 5 V - 24 V; over A) 2-pin, pluggable screw terminal or B) 5 V USB
Power Consumption	< 1.5~W (300 mA) during normal operation (500 mA max. fused)
Network Protocols	Art-Net (I, II, 3, 4, incl. ArtSync), Streaming ACN (sACN / ANSI E1.31)
RDM Role	Acts on commands and replies to requests with its own status and sensor data via ArtRdm (RDM Responder)
Output	2x / 8x / 32x 512 DMX channels output over Ethernet network
Recording Input	2x / 8x / 32x 512 DMX channels input over Ethernet network
Remote-Control Input	8x 512 DMX channels received over Ethernet network, or Remote HTTP
SD-Card Slot	Supports SD, SDHC, and SDXC cards (Tested up to 64 GB)
Ethernet	2x RJ45, Auto MDI-X, daisy-chain support, 10/100/1000 MBit/s
Ethernet Switch	Lookup Table (ALU) for 4096 unicast MAC addresses
USB	1x port, USB 2.0, type-B female socket
Handling	8 control buttons, 6 status LEDs (+ 4 network status LEDs)
Case	Non-conductive, V-O flammability rating (UL94 test method), designed for 35 mm DIN-rails or wall mounting
Dimensions	86 mm x 105 mm x 49 mm (3.39" x 4.13" x 1.93") (Length x Width x Height)
Weight	148 g ര.ദാഖ 154 g ര.ദ4 b incl. screw terminal, SD card, and wall mounts
Temperature Range	-10 °C to 70 °C (14 °F to 158 °F) (Operating) \mid -20 °C to 85 °C (-4 °F to 185 °F) (Storage)
Relative Humidity	5 % to 80 %, non-condensing (Operating / Storage)
IP Rating	IP20
Certificates	CE, EAC, FCC, RoHS
Warranty	5 years of limited manufacturer's warranty









CONTROL // OUTPUT // INPUT



3 versions are available:

LUNA 4 | LUNA 8 | LUNA 16

The easy-to-use and reliable network node.

Art-Net / Streaming ACN / USB

Art-Net or Streaming ACN data is directly converted to DMX512. Optimize and decentralize cabling to cover any distance to the device using Ethernet network.

Any small or large project greatly benefits from dependable data distribution and efficient operation. Use any compatible software or hardware controller. In addition, simply connect to MADRIX $^{\otimes}$ 5 over USB.

Easy Configuration

MADRIX® LUNA offers powerful features, especially in combination with MADRIX® 5. Take full advantage of pixel mapping and voxel mapping. The installation of the device is still quick and easy.

Quality Design

Devices are built 19" x 1U or 19" x 2U. They feature a fanless, noiseless, low-energy design, a durable metal case, and NEUTRIK plugs. 2 premounted brackets make rack mounting possible. 5 indicators quickly show the status of a device.

4/8/16 DMX-OUT + 1 DMX-IN

4, 8, or 16 XLR ports (5-pin, female) distribute the equal number of DMX universes per unit. 1 XLR port (5-pin, male) can be used for DMX input. Simply use several units at the same time for larger projects.

Sync Mode

MADRIX® 5 and MADRIX® hardware allow you to fully synchronize Art-Net data for all output ports and even across multiple devices to get an optimal image on the LEDs without visual interruptions.

3rd-Party Controllers

MADRIX® LUNA complies with the official protocol specifications and can be used as a regular node with your other consoles, controllers, or software solutions.


Invaluable Features

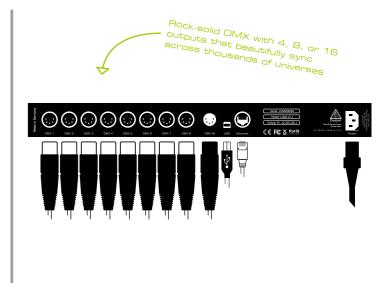
The device is ready within seconds after startup.

HTP merging is automatically available for two Ethernet sources. Its firmware is upgradable for future enhancements. Access and change specific device settings using the built-in web configuration page.

MADRIX® LUNA reliably distributes DMX512 data over long or short distances. Its sync mode makes sure that lighting effects look their best on the LEDs.

Technical Specifications	Made in Germany
Power Supply	AC 100 V – 240 V, 50-60 Hz, 0.4 A max., IEC C14 inlet
Power Consumption	< 5 W during normal operation
Network Protocols	Art-Net (I, II, 3, 4, incl. ArtSync), Streaming ACN (sACN / ANSI E1.31)
DMX512 (OUT)	4x / 8x / 16x 512 DMX channels output
DMX512 (IN)	1x 512 DMX channels input
Ports (OUT)	5-pin, XLR, female, NEUTRIK
Port (IN)	5-pin, XLR, male, NEUTRIK
Ethernet	1x RJ45, Auto MDI-X, NEUTRIK etherCON, 10/100 MBit/s (Compatible with 1 GBit/s)
USB	1x port, USB 2.0, type-B female socket
Handling	5 status LEDs
Case	Metal enclosure (With attached brackets for 19" rack mounting)
Size	19" x 1U (LUNA 4 / LUNA 8) 19" x 2U (LUNA 16)
Dimensions (Body Only)	76 mm x 440 mm x 44 mm (3" x 17.32" x 1.75") (Length x Width x Height)
Dimensions (Total)	76 mm x 482.6 mm x 44 mm (3" x 19" x 1.75") (Length x Width x Height)
Dimensions (LUNA 16 Total)	76 mm x 482.6 mm x 88 mm (3" x 19" x 3.5") (Length x Width x Height)
Weight	1.3 kg (2.87 lb) (LUNA 4) \mid 1.4 kg (3.09 lb) (LUNA 8) \mid 2.0 kg (4.41 lb) (LUNA 16)
Temperature Range	-10 °C to 60 °C (14 °F to 140 °F) (Operating) \mid -20 °C to 70 °C (-4 °F to 158 °F) (Storage)
Relative Humidity	20 % to 80 %, non-condensing (Operating / Storage)
IP Rating	IP20
Certificates	CE, EAC, FCC, RoHS
Warranty	5 years of limited manufacturer's warranty











CONTROL // **OUTPUT** // **INPUT**



The 2-port network node with RDM support for solid-state projects.

Art-Net / Streaming ACN / USB

Art-Net or Streaming ACN data is directly converted to DMX512. Optimize and decentralize cabling to cover any distance to the device using Ethernet network. In addition, simply connect to MADRIX® 5 over USB.

Easy Configuration

MADRIX® STELLA offers powerful features. Managing the device is still quick and easy. Supply power over USB or 5 V to 24 V over a 2-pin screw terminal.

3rd-Party Controllers

MADRIX® STELLA complies with official protocol specifications and can be used as a regular node with your other consoles, controllers, or software solutions.

Designed For DIN Rails Or Walls

Its non-conductive enclosure and standardized design for 35 mm top-hat rails make mounting quick, easy, and safe. 2 extra brackets are provided for optional wall mounting. 9 indicators quickly show the device status with the option to turn them off.

2 DMX-IN/OUT

Directly connect DMX512 to the two 3-pin screw terminals to distribute 2 DMX universes per unit as input and/or output, eliminating the need for XLR connectors as a result. Simply use several units at the same time for larger projects.

Sync Mode

MADRIX® 5 and MADRIX® hardware allow you to fully synchronize Art-Net data for all output ports and across multiple devices to get an optimal image on the LEDs without visual interruptions.

RDM & Daisy-Chain Support

2 Ethernet ports allow for separate network connections as well as linearly daisy-chaining several devices together. On top, the device supports the Remote Device Management standard.

Invaluable Features

The device is ready within seconds after startup. HTP merging is automatically available for two Ethernet sources. Its firmware is upgradable. Access and change specific device settings using the built-in web configuration page.

MADRIX® STELLA is a dedicated control interface for DMX512 and Art-Net/Streaming ACN. It is designed for high quality and practicability in permanent LED installations.

Supply Of Power	DC 5 V $-$ 24 V; over A) 2-pin, pluggable screw terminal or B) 5 V USB
Power Consumption	< 1.5 W (300 mA) during normal operation (500 mA max. fused)
Network Protocols	Art-Net (I, II, 3, 4, incl. ArtSync), Streaming ACN (sACN / ANSI E1.31)
RDM Role	Transmits commands and requests to RDM Responders and back (Art-Net Node / RDM Controller)
RDM Responder Count	170 RDM Responders max. can be discovered per port
DMX512	2x 512 DMX channels, input and/or output (Automatically set per port)
Ports	2x ports (Via 2x 3-pin, pluggable screw terminals)
Ethernet	2x RJ45, Auto MDI-X, daisy-chain support, 10/100 MBit/s (Compatible with 1 GBit/s)
Ethernet Switch	Lookup Table (ALU) for 1024 unicast MAC addresses
USB	1x port, USB 2.0, type-B female socket
Handling	5 status LEDs (+ 4 network status LEDs)
Case	Non-conductive, V-O flammability rating (UL94 test method), designed for 35 mm DIN-rails or wall mounting
Dimensions	90 mm x 70 mm x 46 mm (3.54" x 2.76" x 1.81") (Length x Width x Height)

5 % to 80 %, non-condensing (Operating / Storage)

5 years of limited manufacturer's warranty

108 g (0.24 lb) | 125 g (0.28 lb) incl. screw terminals and wall mounts

-10 °C to 70 °C (14 °F to 158 °F) (Operating) | -20 °C to 85 °C (-4 °F to 185 °F) (Storage)



Weight

IP Rating

Warranty

Certificates

Temperature Range

Relative Humidity

Technical Specifications



IP20

CE. EAC. FCC. RoHS

Seamless Integration Of Art-Net & RDM RDM is fully supported over Art-Net, including ArtRdm, all other required packets, and full and continued discovery of RDM devices. Use MADRIX® STELLA and MADRIX® RADAR together for additional benefits: 1) All RDM devices/sub-devices connected to STELLA are automatically unlocked in the RADAR Software for free, 2) With RADAR, the complete RDM specifications of ANSI E1.20 and ANSI E1.37-1 are available to you over Art-Net, 3) Thanks to STELLA's Packet Multitasking, RDM and Art-Net can be sent and received at the same time and during live operation.

Made in Germany





NEBULA

CONTROL // **OUTPUT**



The versatile LED pixel-tape driver to directly control a wide range of digital LEDs.

SPI Converter & Direct Connection

Directly connect to a wide range of supported LEDs via two 4-pin screw terminals. A signal frequency of up to 24 MHz is available. Supply power over USB or 5 V to 24 V over a 2-pin screw terminal.

Art-Net / Streaming ACN / USB

Network data is directly converted to SPI without the need for an additional interface. Reliably distribute data from any compatible software or hardware controller. In addition, simply connect to MADRIX® 5 over USB.

Designed For DIN Rails Or Walls

Its non-conductive enclosure and standardized design for 35 mm top-hat rails make mounting quick, easy, and safe. 2 extra brackets are provided for optional wall mounting. 9 indicators quickly show the device status with the option to turn them off.

Quality Output Of 8 Universes

Each device drives up to 1,360 RGB pixels while ensuring responsive delivery of high-quality signals to each individual LED. You can choose the output protocol separately for each of the two ports.

Sync Mode & Daisy-Chain Support

MADRIX® 5 and MADRIX® hardware allow you to fully synchronize Art-Net data for all ports and across devices to get an optimal image on the LEDs without visual interruptions. 2 Ethernet ports allow linearly daisy-chaining several devices together.

Invaluable Features

The device is ready within seconds after startup. HTP merging is automatically available for two Ethernet sources. Its firmware is upgradable. Access and change specific device settings using the built-in web configuration page.

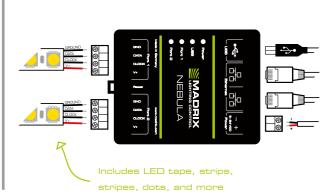


MADRIX® NEBULA directly connects to your LED pixels. This advanced SPI decoder receives control data over Ethernet network or USB. It is built to provide excellent image quality.

Supply Of Power	DC 5 V - 24 V; over A) 2-pin, pluggable screw terminal (12 A max.), B) 5 V USB, C) Port 1 or 2 sourced from LEDs; 6 A max. load per port when supplying through to LEDs
Power Consumption	< 1.5 W (300 mA) during normal operation (500 mA max. fused)
Network Protocols	Art-Net (I, II, 3, 4, incl. ArtSync), Streaming ACN (sACN / ANSI E1.31)
Data Output	8x 512 channels SPI TTL (Maximum output per port: 680 RGB LEDs / 512 RGBW LEDs / 2048 1-channel LEDs)
Supported LEDs As of October 2022. See www.madrix.com for the latest information. Multiple frequencies are often available per type.	APA101, APA102, APA104, APA106, GS8206, GS8207, GS8208, GW6201, GW6205, LPD1882S, LPD6803, LPD8806, MBI6024, MBI6120, MY9291, P9883, SJ1221, SK6112, SK6805, SK6812, SK6813, SK6822, SK9816, SK9822, SK9826, SM16703, SM16716, TLC5973, TLS3001, TLS3008, TM1804, TM1809, TM1812, TM1814, TM1829, UCS1903, UCS2903, UCS2904, UCS512B3, UCS8904, UCS9812S, VS17822, WS2801, WS2803, WS2811, WS2811S, WS2812B, WS2813, WS2814, WS2815, WS2818, WS2821, WS2822S, WS2822S Addressing
Ports	2x ports (Via 2x 4-pin, pluggable screw terminals)
Ethernet	2x RJ45, Auto MDI-X, daisy-chain support, 10/100 MBit/s (Compatible with 1 GBit/s)
Ethernet Switch	Lookup Table (ALU) for 1024 unicast MAC addresses
USB	1x port, USB 2.0, type-B female socket
Handling	5 status LEDs (+ 4 network status LEDs)
Case	Non-conductive, V-O flammability rating (UL94 test method), designed for 35 mm DIN-rails or wall mounting
Dimensions	90 mm x 70 mm x 46 mm (3.54" x 2.76" x 1.81") (Length x Width x Height)
Weight	110 g (0.24 lb) 132 g (0.29 lb) incl. screw terminals and wall mounts
Temperature Range	-10 °C to 70 °C (14 °F to 158 °F) (Operating) \mid -20 °C to 85 °C (-4 °F to 185 °F) (Storage)
Relative Humidity	5 % to 80 %, non-condensing (Operating / Storage)
IP Rating	IP20
Certificates	CE, EAC, FCC, RoHS
Warranty	5 years of limited manufacturer's warranty



Technical Specifications





Made in Germany



CONTROL // **INPUT**



Adds a whole new level of interaction and control to your project.

Powerful A/D Converter

Easily convert any analog input signal ranging from 0 V - 12 V into an 8-bit or 16-bit digital DMX output signal. Sample incoming signals instantly and map all inputs individually to up to 8 or 16 DMX channels per device.

8 Versatile Inputs

Directly connect to a wide range of compatible sensors, potentiometers, switches, and triggers. Easily create interactive projects using sensors for light, temperature, PIR, and many more.

Direct Connection

2 main 6-pin ports are available with 4 individual pins each as well as GND and V+. Flexibly supply 5 V - 24 V power over the 2-pin screw terminal.

Designed For DIN Rails Or Walls

Its non-conductive enclosure and standardized design for 35 mm top-hat rails make mounting quick, easy, and safe. 2 extra brackets are provided for optional wall mounting. 9 indicators quickly show the device status with the option to turn them off.

Art-Net / Streaming ACN / USB

Send the output signal as Art-Net or Streaming ACN (E1.31) over long or short distances to any compatible software or hardware controller. In addition, simply connect to MADRIX® 5 over USB.

Versatile Output

Different input types allow data to be processed and parameterized differently for the output. Each input can be separately set as Analog-IN, Digital-IN, Counter, and other useful functions.

Daisy-Chain Support

2 Ethernet ports allow for separate network connections as well as linearly daisy-chaining several devices together for better cable management.

Invaluable Features

The device is ready within seconds after startup. Its firmware is upgradable for future enhancements. Access and change specific device settings using the built-in web configuration page.

MADRIX® ORION is specifically designed as a general-purpose input device. It is used for analog input and Ethernet-based output for remote control and interactivity.

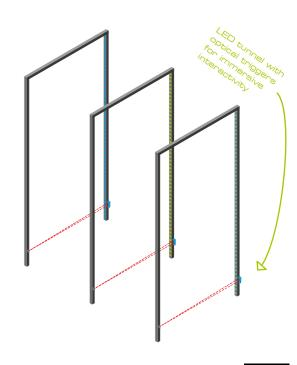
Technical Specifications	Made in Germany	
Supply Of Power	DC 5 V $-$ 24 V; over A) 2-pin, pluggable screw terminal with 500 mA max. load per port when supplying through to the ports, B) 5 V USB, C) Port 1 or Port 2	
Power Consumption	< 1.5 W (300 mA) during normal operation (500 mA max. fused)	
Network Protocols	Art-Net (I, II, 3, 4), Streaming ACN (sACN / ANSI E1.31)	
Input Signals	0 V – 12 V, analog	
Ports	2x ports (Via 2x 6-pin pluggable screw terminals)	
Input Pins	2x 4 separate pins (8x in total)	
Ethernet	2x RJ45, Auto MDI-X, daisy-chain support, 10/100 MBit/s (Compatible with 1 GBit/s)	
Ethernet Switch	Lookup Table (ALU) for 1024 unicast MAC addresses	
USB	1x port, USB 2.0, type-B female socket	
Handling	5 status LEDs (+ 4 network status LEDs)	
Case	Non-conductive, V-O flammability rating (UL94 test method), designed for 35 mm DIN-rails or wall mounting	
Dimensions	90 mm x 70 mm x 46 mm (3.54" x 2.76" x 1.81") (Length x Width x Height)	
Weight	105 g ю.23 ы 120 g ю.27 ы incl. screw terminals and wall mounts	
Temperature Range	-10 °C to 70 °C (14 °F to 158 °F) (Operating) -20 °C to 85 °C (-4 °F to 185 °F) (Storage)	
Relative Humidity	5 % to 80 %, non-condensing (Operating / Storage)	
IP Rating	IP20	
Certificates	CE, EAC, FCC, RoHS	

5 years of limited manufacturer's warranty



Warranty









USB ONE

CONTROL // INPUT // OUTPUT





One of the smallest USB interfaces for DMX output or DMX input.

DMX-IN/OUT With 5-Pin NEUTRIK XLR Port

This device allows you to send or receive DMX data over 512 DMX channels using MADRIX® 5. A male-to-male, 3-pin or 5-pin XLR Gender Changer is required for DMX-IN.

Hot Swapping & Plug and Play

Devices can be connected to and disconnected from the computer during use and without a reboot.

USB 2.0 Standard

The USB 2.0 standard is fully supported to allow for a higher maximum speed of 480 MBit/s.

Power Over USB

The interface is powered directly via the USB port and does not need an additional power supply.

Remote Control

MADRIX® 5 can be controlled remotely using the implemented DMX-IN functions.

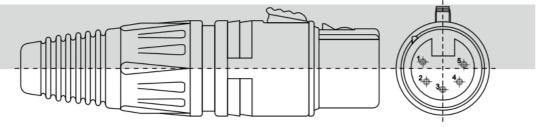
Frame Rate Stability

Up to 60 devices can be connected to a USB host controller without having any frame rate problems. (60 DMX512 interfaces amount to 30,720 DMX channels.)

Technical	Specifications
recnnicai	Specifications



Supply Of Power	DC 5 V, 500 mA, Power over USB
Power Consumption	\sim 55 mA during normal operation
DMX512	512 DMX channels, input or output
Plug	5-pin, XLR, female, NEUTRIK
USB	1x port, USB 2.0, type-A male plug, Plug and Play, 2 m cable
Weight	105 g
Temperature Range	$10~^{\circ}\text{C}$ to $50~^{\circ}\text{C}$ (50 $^{\circ}\text{F}$ to 122 $^{\circ}\text{F}$) (Operating) -10 $^{\circ}\text{C}$ to $70~^{\circ}\text{C}$ (14 $^{\circ}\text{F}$ to 158 $^{\circ}\text{F}$) (Storage)
Relative Humidity	5 % to 80 %, non-condensing (Operating / Storage)
IP Rating	IP20
Certificates	CE, EAC, FCC, RoHS
Warranty	5 years of limited manufacturer's warranty



USB SMPTE

CONTROL // INPUT



Simply add time code synchronization to your projects.

MADRIX® I/O

MADRIX® I/O products are supplementary input and output devices. External equipment brings additional automation processes and interaction to any project using MADRIX® 5.

SMPTE Time Code

This input device allows you to effortlessly use SMPTE time code for time synchronization across your equipment and multiple devices.

Standard Connectors

Data is received via the 3-pin, female XLR connector. The device can simply be connected to any USB 2.0 port.

Example Of Use

Synchronize the automated playback of scenes and effects in MADRIX 5® by using the Cue List.

Technical Specifications



	<u>-</u>
Supply Of Power	DC 5 V, 500 mA, Power over USB
Power Consumption	\sim 50 mA during normal operation
Plug	3-pin, XLR, female, NEUTRIK
USB	1x port, USB 2.0, type-A male plug, Plug and Play, 2 m cable
Weight	110 g
Temperature Range	$10~^{\circ}\text{C}$ to $50~^{\circ}\text{C}$ (50 °F to 122 °F) (Operating) - $10~^{\circ}\text{C}$ to $70~^{\circ}\text{C}$ (14 °F to 158 °F) (Storage)
Relative Humidity	5 % to 80 %, non-condensing (Operating / Storage)
IP Rating	IP20
Certificates	CE, EAC, RoHS
Warranty	5 years of limited manufacturer's warranty



SOFTWARE

MADRIX® 5 License	start	entry basic		professional
DMX Channels	1,024	4,096	16,384	65,536
DMX Universes (Example)	(2)	(8)	(32)	(128)
RGB Voxels (Example)	(341)	(1,365)	(5,461)	(21,845)
DVI Voxels	16,384	262,144	1,048,576	2,097,152
Render Resolution (Example)	(128 x 128)	(512 x 512)	(1,024 x 1,024)	(2,048 x 1,024)
Upgradable	√	√	√	√
Validity	Lifetime	Lifetime	Lifetime	Lifetime

ammer
I license
r project ation.
no output K® 5, but
major s of the
node.
me
200

MADRIX® RADAR License		fusion small	fusion medium	fusion large	big data
RDM Nodes	MADRIX®	Third-Party	Third-Party	Third-Party	All
RDM Devices / Sub-Devices	All Connected	64	512	4,096	
Management	√	✓	✓	√	Available as a separate
Configuration	√	✓	✓	√	license, which can be renewed.
Monitoring	✓	✓	✓	✓	
Upgradable		─	─	_	
Validity	_	Lifetime	Lifetime	Lifetime	1 Year





HARDWARE

LUNA 16

LUNA 8

19" Rack

AURA 8

STELLA

DIN-Rail Or Wall

USB ONE

ORION

NEBULA

DIN-Rail Or Wall

USB SMPTE

LUNA 4

AURA 2

Stand-Alone Mounting

				E	The same of the sa
Output (Channels)	4x 512 DMX And 1x 512 DMX	8x 512 DMX And 1x 512 DMX	16x 512 DMX And 1x 512 DMX	1x Or 2x 512 DMX And / Or 1x Or 2x 512 DMX	8x 512 SPI
Ethernet	1x RJ45 100 MBit/s	1x RJ45 100 MBit/s	1x RJ45 100 MBit/s	2x RJ45 100 MBit/s	2x RJ45 100 MBit/s
USB	✓	✓	✓	✓	✓
Art-Net	✓	✓	✓	✓	✓
Streaming ACN	✓	✓	✓	✓	✓
RDM Support		_	_	✓	_

	21 Tall					
Output (Channels)	2x 512 And	8x 512 And	32x 512 And	8x / 16x	1x 512 DMX Or	_
Input (Channels)	8x 512	8x 512	8x 512	8x Analog Inputs	1x 512 DMX	1x Analog Input
Ethernet	2x RJ45 1 GBit/s	2x RJ45 1 GBit/s	2x RJ45 1 GBit/s	2x RJ45 100 MBit/s	_	_
USB	✓	✓	✓	✓	✓	√
Art-Net	✓	✓	✓	✓	_	Use SMPTE time
Streaming ACN	√	√	✓	\checkmark	_	code for time synchronization
RDM Support	_	_	_	_	_	across multiple
Stand-Alone	√	√	√	_	_	devices. Example of use:
Mounting		DIN-Rail Or Wal	l	DIN-Rail Or Wall		Cue List

AURA 32



OVERVIEW

OVERVIEW

Software Product

MADRIX® KEY

MADRIX® KEY

MADRIX® 5 Licenses

MADRIX® 5 preprogrammer

MADRIX® 5 start

MADRIX® 5 entry

MADRIX® 5 basic

MADRIX® 5 professional

MADRIX® 5 ultimate

MADRIX® 5 maximum

MADRIX® 5 License Upgrades

MADRIX® 5 start > entry

MADRIX® 5 start > basic

MADRIX® 5 start > professional

MADRIX® 5 start > ultimate

MADRIX® 5 start > maximum

MADRIX® 5 entry > basic

MADRIX® 5 entry > professional

MADRIX® 5 entry > ultimate

MADRIX® 5 entry > maximum

MADRIX® 5 basic > professional

MADRIX® 5 basic > ultimate

MADRIX® 5 basic > maximum

 $\mathsf{MADRIX}^{\texttt{\$}} \; \mathsf{5} \; \mathsf{professional} \; \mathsf{>} \; \mathsf{ultimate}$

MADRIX® 5 professional > maximum

MADRIX® 5 ultimate > maximum

MADRIX® 5 Software Updates

MADRIX® 5 Software Update start

MADRIX® 5 Software Update entry

MADRIX® 5 Software Update basic

MADRIX® 5 Software Update professional

MADRIX® 5 Software Update ultimate

Software Product

MADRIX® RADAR fusion Licenses

MADRIX® RADAR fusion small

MADRIX® RADAR fusion medium

MADRIX® RADAR fusion large

MADRIX® RADAR fusion License Upgrades

 $\mathsf{MADRIX}^{\texttt{@}}\ \mathsf{RADAR}\ \mathsf{fusion}\ \mathsf{small} > \mathsf{fusion}\ \mathsf{medium}$

MADRIX® RADAR fusion small > fusion large

MADRIX® RADAR fusion medium > fusion large

MADRIX® RADAR big data Yearly Licenses

MADRIX® RADAR big data

For prices and more information, please contact your local dealer.

 Online activation initially required one time for any software license, license upgrade, or undate.

- Only one MADRIX® 5 License is possible per MADRIX® KEY.
- MADRIX® 5 License Upgrades and MADRIX® RADAR fusion License Upgrades to higher licenses are possible several times per MADRIX® KEY.
- The MADRIX® 5 Software Update is free of charge if you have bought MADRIX® 3 Software on April 01, 2017 or any later date.
- It is possible to have a MADRIX* RADAR fusion license and a MADRIX* RADAR big data license on a single MADRIX* KEY.



Hardware Product

MADRIX® Network Nodes

MADRIX® AURA 2

MADRIX® AURA 8

MADRIX® AURA 32

MADRIX® LUNA 4

MADRIX® LUNA 8

MADRIX® LUNA 16

MADRIX® STELLA

MADRIX® NEBULA

MADRIX® I/O

MADRIX® ORION

MADRIX® USB ONE

MADRIX® USB SMPTE

Hardware Product

Accessories

XLR Gender Changer

XLR Adapter Silver

XLR Adapter Black (Premium Quality)

STELLA Accessory Replacement Set

NEBULA Accessory Replacement Set

ORION Accessory Replacement Set

AURA Accessory Replacement Set

DIN-Rail Power Supply 24 V

DIN-Rail Power Supply 12 V





© 2001 – 2023 inoage GmbH MADRIX® is a registered trademark

inoage GmbH Wiener Straße 56 01219 Dresden Germany

Web www.madrix.com
E-mail info@madrix.com
Phone +49 351 862 6869 0





www.madrix.com

January 2023

