

Selecon

Product Specification Sheet **Selecon Display LED Profile**



The Selecon Display LED Profile delivers accurate shaping of the beam and precise pattern / logo projection.

A sophisticated lighting instrument of timeless appearance.

The Display LED Profile delivers on Selecon's brand promise for performance (efficient optical system; high quality pattern projections); precision (accurate beam shaping; locking focus adjustments) and simplicity (intuitive operation).

Allen key lock offs and reference scales for all adjustments offers the means to effectively assure the integrity of the original lighting design.

Features

High light output for a LED luminaire of this size.

Condenser optics provide a very flat beam distribution ideal for pattern projection and precise illumination

Engineered from precision aluminium pressure die-castings.

Two zoom optical systems: 160-350 and 300-550.

All adjustable parameters are lockable using allen key tool, including:

- Pan and tilt
- Rotatable lens tube +/- 45°
- Zoom lens adjustments

Reference scales for all adjustments.

Internal pattern holder with external image alignment.

Shutters can be locked in position.

Two front accessory slots for 93mm diameter coloured and UV glass filters; plastic filter holder.

User made transparency film gobos can be used.

Comes with Philips Selecon's three year warranty.

Mounting Options

Universal track three circuit track adapter.

Ceiling mount plate, ridged 80mm diameter x 20mm deep.

Half Coupler with 1.0m cable tail.







Control Options

Local Dimming - non dimmed mains supply.

Dali Dimming – non dimmed mains supply.

Wattage / Power Supply 40W / 220 – 240V

Colour Temperature / Life 3000K / 35,000hrs

CRI / Colour Consistency

>90 minimum, typical 96 / Within 3-Step MacAdam Ellipse

Approvals

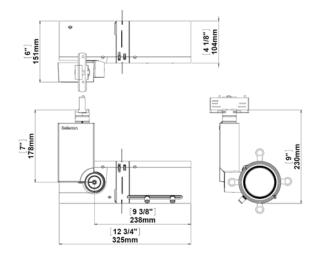
CE and C-Tick.

Colours



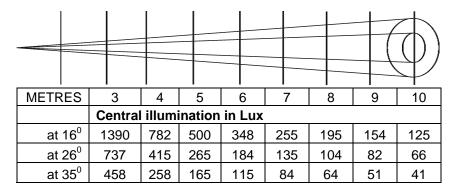
White - PANTONE® 11-4800 - Blanc de Blanc.

Physical Data

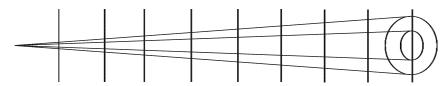


Performance Data

SDP 16º-35º model:



SDP 30°-55° model:



METRES	3	4	5	6	7	8	9	10
	Central illumination in Lux							
at 30 ⁰	520	293	187	130	96	73	47	33
at 35 ⁰	414	233	149	104	76	58	37	26
at 55 ⁰	204	115	73	51	37	29	18	13

Order Codes

SDP1635LEDLDT01 SDP1635LEDLDC01	White 16°-35° LED Display Profile: Local Dimming only- track mount. White 16°-35° LED Display Profile: Local Dimming only-ceiling rose mount.
SDP1635LEDLDH01	White 16°-35° LED Display Profile: Local Dimming only- fitted with half coupler accessory, safety bond, 1.0m cable.
SDP1635LEDLDH01P	White 16°-35° LED Display Profile: Local Dimming only- fitted with half coupler accessory, safety bond, 1.0m cable.and ANZ plug.
SDP1635LEDLDT03 SDP1635LEDLDC03	Black 16°-35° LED Display Profile: Local Dimming only- track mount. Black 16°-35° LED Display Profile: Local Dimming only-ceiling rose mount.
SDP1635LEDLDH03	Black 16°-35° LED Display Profile: Local Dimming only- fitted with half coupler accessory, safety bond, 1.0m cable.
SDP1635LEDLDH03P	Black 16°-35° LED Display Profile: Local Dimming only- fitted with half coupler accessory, safety bond, 1.0m cable.and ANZ plug.
SDP1635LEDDDT01 SDP1635LEDDDT03	White 16°-35° LED Display Profile: DALI- track mount. Black 16°-35° LED Display Profile: DALI- track mount.
SDP3055LEDLDT01 SDP3055LEDLDC01	White 30°-55° LED Display Profile: Local Dimming only- track mount. White 30°-55° LED Display Profile: Local Dimming only-ceiling rose mount.
SDP3055LEDLDH01	White 30°-55° LED Display Profile: Local Dimming only- fitted with half coupler accessory, safety bond, 1.0m cable.
SDP3055LEDLDH01P	White 30°-55° LED Display Profile: Local Dimming only- fitted with half coupler accessory, safety bond, 1.0m cable.and ANZ plug.
SDP3055LEDLDT03 SDP3055LEDLDC03	Black 30°-55° LED Display Profile: Local Dimming only- track mount. Black 30°-55° LED Display Profile: Local Dimming only-ceiling rose mount.
SDP3055LEDLDH03	Black 30°-55° LED Display Profile: Local Dimming only- fitted with half coupler accessory, safety bond, 1.0m cable.
SDP3055LEDLDH03P	Black 30°-55° LED Display Profile: Local Dimming only- fitted with half coupler accessory, safety bond, 1.0m cable.and ANZ plug.
SDP3055LEDDDT01 SDP3055LEDDDT03	White 30°-55° LED Display Profile: DALI- track mount. Black 30°-55° LED Display Profile: DALI- track mount.

Accessories

SDPCF SDPGOBOASSY Colour frame for plastic filters.

Spare pattern holder - complete two piece assembly.

SDPSDG Medium diffusion glass.

ARLAKTOOL Allen key hand tool for Selecon display luminaires.

Pattern size: E

Outside diameter: 37.5cm Image area: 28mm

To achieve the best results with your pattern projection:

- always use black matt finish patterns as these reduce internal light reflections.
 for custom / text logos please ensure the design is inside the 28mm diameter area.

Philips Selecon reserves the right to change this product specification without notice (June 2013).