

VLZ Wash



Intelligent lights – washes **VLZ Wash**

The ideal replacement solution to the VL3000 wash light or any other 1,000W to 1,400W lamped professional moving wash light.

The Philips Vari-Lite VLZ Wash can stand alone or is the perfect partner to both the VLZ Spot and Profile luminaires. Utilizing the latest high output LED light engine and an identical CMY-CTO color system to produce stunning colors. The dual fixed color wheel with linear control gives access to Vari-Lite colors and split color combinations. Color shake and color wheel spin control have also been added for more dynmaic color effects. All of this is bundled into a luminaire that produces a staggering 25,000 lumens projected from a large 155mm (6") lens.

The Enhanced Fan control system allows users to choose one of 4 different fan levels to match the output they require for their show, remotely from their console. In addition to the wide zoom range, and making this them most versatile larger wash fixture on the market. Beam-Shaping control can be achieved via 3 different systems used independently of each other; A set of 4 internal barndoors shape the beam and can be rotated ±50° from center. A indexing and rotating lenticular lens can change the beam from round to oblong; 4 different beam edge softness grades are achievable using the beam softening control taking it from a hard edged PC beam to a soft edge fresnel.

From concerts to opera, the combination of the color, beam and fan control makes the VLZ Wash the go-to professional moving wash luminaire for multiple large entertainment applications.

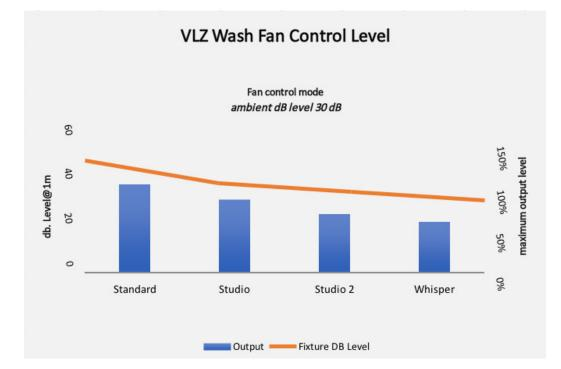
Product data



Feature and benefits

- 25,000 lumen output.
- 155mm large aperture wash lens.
- Multiple fan level controls:
- Standard
- Studio
- Studio 2
- Whisper
- $\boldsymbol{\cdot}$ Camera friendly separate frequency and gamma control of LED array.
- Wide zoom range 12°-54°
- 16-bit dimmer control with 4 selectable curves.
- Full Color mixing and Color effects CYM + CTO 2 color wheels total of 12 fixed color shake and wheel spin functions.
- Beam shaping control masking barndoor system with 4 blades frame rotation ±50 degree either side of center and separate lenticualr lens.
- Beam edge control, from beam to Fresnel
- Fast, accurate and repeatable movement on all functions.
- Two year limited warranty.

VLZ Wash fan control modes								
Mode	Output	Ambient	Fixture dB level	Distance				
Standard	100%	30	51 dB	1m				
Studio	83%	30	41 dB	1m				
Studio 2	67%	30	37 dB	1m				
Whisper	58%	30	33 dB	1m				



VLZW_DS0001.005

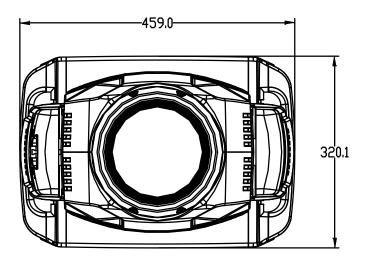
Product data

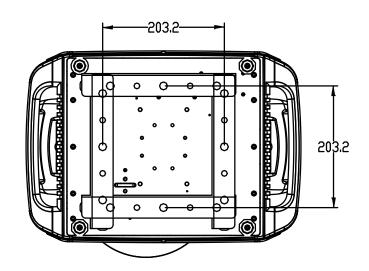
Source	LED		
Qty of LED cells	N/A		
Lamp cap	-		
Lumen output (max.)	25,000		
Wattage	620W		
Color temperature	8000K source, varible CTO		
CRI	>70		
Color mixing	CMY, variable CTO 2x fixed color wheels		
Beam angle	7-50°		
Pan / tilt	540° / 270°		
Controls	DMX512-A / RDM, Art-Net™		
DMX channels	52		
Dimming	Electronic 16-bit		
Macro effects	No		
Accessories	-		
Operating voltage	100-240VAC 50/60Hz		
IP rating	IP20		
Operating temperature	10-45°C		
Construction	Metal frame and engineering plastic covers		
Finish	Black		
Dimensions L x H x W	458 x 316 x 796mm (18 x 12.44 x 31.34in)		
Hanging centers	600mm (23.62in)		
Weight	39.0kg (86lb)		
Warranty	2 years		

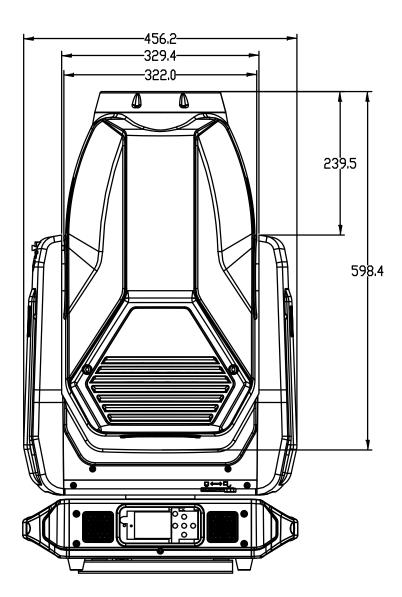
Philips Vari-Lite VLZ Wash

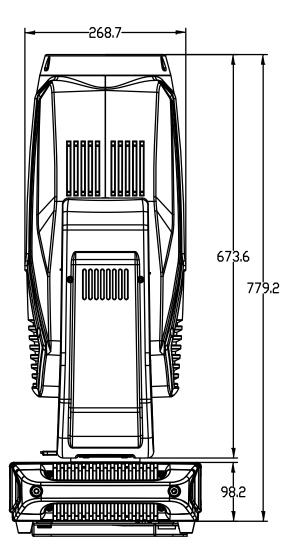
	Wattage	Beam	Overall dimensions W x H x D	Weight	Order Code
Philips Vari-Lite VLZ automated LED Wash, with barndoor system with input power powerCON connector AC100-240V	620W	7-50°	458 x 316 x 796mm (18 x 12.44 x 31.34in)	39kg (86lb)	26-105-0003-00
Luminaire programming kit					PEGASUS

Dimensional drawing











© Philips Lighting Holding B.V. 2018. All rights reserved. Philips reserves the right to make changes in specification and/or to discontinue any product at any time without notice or obligation and will not be liable for any consequences resulting from the use of this publication.

www.philips.com/vari-lite

09/2018

Data subject to change. All measurements quoted primarily in millimeters.