HQ-112.95 High efficiency Long Throw point source





- » Two way active high efficiency system (passive or biamp use)
- » Long throw
- » 90° x 50° coverage
- » 12" speaker in compression configuration
- » 3" voice coil neodymium compression driver
- » Rotatable horns; vertical or horizontal arrays can be configured

The D.A.S. HQ-112.95 is a high-performance externally powered mid-

The HQ-112.95 system is intended as a flyable point source system where very high sound pressure levels are in order, such as indoor or outdoor sport venues, stadiums, alenas etc. It can be flown in the same array in conjunction with other units as the HQ-112.43, HQ-112.64 and the HQ-218.

The system comprises two frequency sections that are easily accessed through NL-4 connectors or covered barrier strip terminals.

Mid frequency reproduction is handled by a 12HQ, 12" cone loudspeaker coupled to a large horn and a phase plug combination. This compression arrangement develops the high sensitivity and a polar pattern control required for this type of systems. The 12HQ utilizes a 3" coil, massive magnetic structure specially designed to deliver high

efficiency in the speaker working range. The transducer handling high fiequency reproduction incorporates the latest compression driver technology. The M-78N driver utilizes a neodymium magnet structure, 1.5" exit and a 3" titanium diaphragm. The compression driver has been specially designed to increase the efficiency in the vocal range, between 1kHz and 8kHz. A dedicated phase plug combined with the use of ferofluid allows to obtain the desired results.

The high-Q homs provide a precise coverage pattern and high SPL over long distances.

The enclosure is manufactured from multi layer birch plywood and it is finished as a standard version (CX) with black ISO-flex polyuea paint. Totally exposed systems can be finished in fiberglass. System IP rating is IP-54.

The cabinet includes 20 x M10 rigging points that ae intended to fix stainless steel plates to create clusters.

Technical Specifications

Nominal Impedance

Frequency Range (-10 dB) 80 Hz - 18 kHz 90° Nominal Horizontal Coverage (-6 dB) Vertical Coverage (-6 dB) 50° Nominal RMS (Average) Power Handling (1) Passive: 400 W

Bi-Amp MF: 400 W, HF: 150 W

On-Axis Sensitivity 1 W / 1 m Passive: 109 dB SPL

Bi-Amp MF: 109 dB SPL, HF: 109 dB SPL Rated Maximum Peak SPL at 1 m (2) Passive: 141 dB SPL

Bi-Amp MF: 141 dB SPL, HF: 137 dB SPL

MF: 12HQ/GM 12HQ **Transducers/Replacement Parts**

> HF: M-78N/GM M-75 Passive 8 ohms

Bi-Amp MF: 8 ohms, HF: 8 ohms

Enclosure Geometry Trapezoidal **Enclosure Material** Birch Plywood

Color/Finish CX: Black ISO Flex Black Paint

DX: Fiberglass/Military Grey Pantone 402C

Rigging Points 20 x M10 threaded inserts

Connectors 2 x NL-4

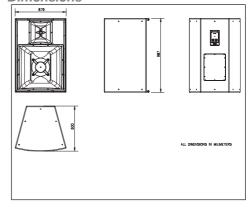
Covered Barrier Strip

Dimensions (H x W x D) 98.7 x 67.9 x 60.0 cm $39.4 \times 27.2 \times 23.8 \text{ in}$

51 kg (112.2 lbs) Weight

Accessories ANL-2 - M10 Stainless steel rigging kit

Dimensions



¹ Corresponds to the AES power handling rating for the component, based on a 2 hour test using a 6 dB crest factor bandlimited pink poise signal.

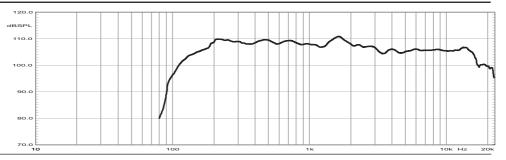
**Corresponds to the Corresponds to the correspond to the corresponds to the correspond to the correspond to the correspond to the c

Corresponds to the signal crests for the test described in 1.

HQ-112.95

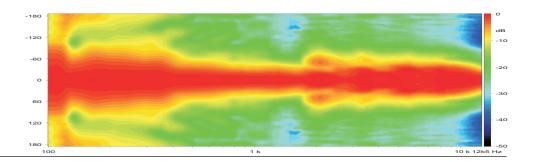
Frequency Response

Shows the frequency response at 1 m of a unit radiating to an anechoic environment and driven by a 2.83 V swept sine wave signal.



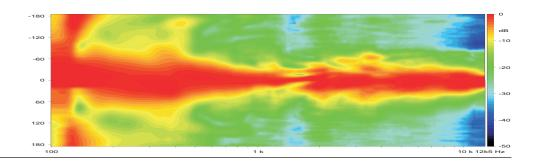
Horizontal Directivity

Shows normalized horizontal isobar plot.



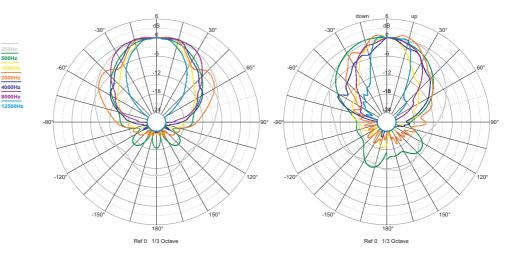
Vertical Directivity

Shows normalized vertical isobar plot.



Polar Response

Shows the 1/3 octave band horizontal (left) and vertical (right) polars for the indicated frequencies. Full scale is 30 dB, 6 dB per division.



NOTES. 1.Frequency response: referred to 1 m; low end obtained through the use of near field techniques; one-third octave smoothed for correlation with human hearing. 5.Polars were acquired by placing the unit on a computer controlled turntable inside our anechoic chamber. Measurement distance was 4 m.

Product improvement through research and development is a continuous process at D.A.S. Audio. All specifications subject to change without notice.

